# LUMUX

DATE:
PROJECT:
FIRM:
CATALOG NO.:
COMMENTS:

## **UP DOWNS**

**UD410** 

The Lumux UD410 is a precision engineered architectural LED wall mounted cylinder offering direct and indirect light from a single cylinder in diecast aluminum with no visible hardware in a sleek, symmetrical design. Multiple lighting configurations can be specified – up or down only, or up & down – making it a versatile product for a wide range of applications. The fixture is constructed with the highest quality of specification grade materials and component parts, while a shielded light source enhances visual comfort.

**Housing:** Heavy-duty construction of one-piece, corrosion resistant, low-copper (<1% copper) die-cast aluminum. Step baffle frame encloses lens that is secured with vandal resistant, stainless-steel screws.

Lens: 1/8" think shatter proof clear glass diffuser

Mounting: Surface mounted

Installation: Unit's back plate is 5.0"x 71/2" (Width x Length),

will cover any standard J-Box.

Finish: Zinc polyester powder coat finish in black, white, silver,

bronze, or any custom RAL color.

**Driver:** Constant current and universal input voltage 120/277V, starting temperature rated at -20°F. Dimmable option available (0-10v).

**Gasket:** Closed cell silicon foam gasket that seals out moisture, dust, and insects for weather tight operation.

Protection Class: IP65, ETL Listed for wet locations

Wattage: 18.4W

**Color Temperature:** 2700K / 3000K / 3500K / 4000K

**Delivered Lumens: 2700K 3000K 3500K 4000K** 1370Lm 1530Lm 1780Lm 2042Lm

**CRI:** 90

Warranty: 5 year limited warranty















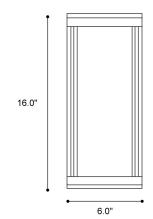


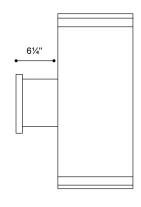






#### **Dimensions:**







DATE:	TE:		
PROJECT:	CT:		
FIRM:	PM:		
CATALOG NO.:	O.:		
COMMENTS:	TS:		

## **UP DOWNS**

**UD410** 

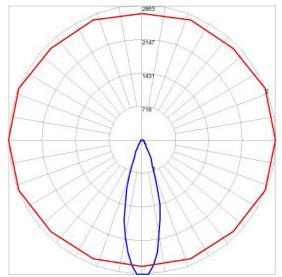
### **Ordering Guide:**

Catalog No.	LED Color	Color Temp <sup>1</sup>	Voltage	Finish	Options <sup>2</sup>
UD410	White	2700K	120/277		☐ Dimmable driver (0-10v) ☐ Emergency Battery Pack
	Blue	3000K		Black	☐ Emergency Battery Pack
	Amber	3500K		White	☐ Up only
		4000K		Silver	☐ Down only³
				Bronze	Up & Down
				Custom RAL <sup>2</sup>	

Catalog No.: \_

Consult factory for compact fluorescent options

#### **Lighting Distribution Pattern:**



Maximum Candela = 2862.6 Located At Horizontal Angle = 0, Vertical Angle = 2.5 # 1 - Vertical Plane Through Horizontal Angles (0 - 180) (Through Max. Cd.) # 2 - Horizontal Cone Through Vertical Angle (2.5) (Through Max. Cd.)

<sup>&</sup>lt;sup>1</sup>Color Temperature applies only to White LED Color

<sup>&</sup>lt;sup>1</sup>Consult factory for additional options

<sup>&</sup>lt;sup>2</sup>Consult factory for pricing

<sup>&</sup>lt;sup>3</sup>Dark sky compliant and turtle friendly